


TraceTek

TT-FFS Extreme Environment Cover

Installation Instructions

DESCRIPTION

nVent RAYCHEM TraceTek-FFS-EEC (Extreme Environment Cover) is a kit of parts designed to provide additional protection for nVent RAYCHEM TraceTek TT-FFS Fast Fuel Sensors (FFS) when harsh conditions warrant extra protection. The outer tube is porous but rigid. Lightweight fuels such as gasoline and diesel fuel flow through the protective mesh tube with little or no impact on FFS response time. The flow of heavy crude oil or other heavy fuel oils may be restricted by the outer tube in which case TT-FFS-EEC may not be appropriate for these liquids.





- Push FFS connector or lead wire end through hole in black plastic cap.
- Slide cap down cable and press onto the clear mesh tube end.
- Press the cap onto the clear mesh tube as far as possible. It will be a snug fit.





Note: The EEC should be inspected monthly for blockage. If the mesh tube becomes contaminated with dirt or debris, it could prevent a leak from being detected rapidly. To clean the EEC, remove the cap, carefully remove the FFS, and wash the EEC in water or IPA (do not remove screen!). FFS cleaning (if necessary) is a separate operation, please refer to TT-FFS Fast Fuel Detection Probe Care and Cleaning Instructions (H58307).





North America

D

Tel +1.800.545.6258 Fax +1.800.527.5703 thermal.info@nvent.com

Europe, Middle East, Africa

Tel +32.16.213.511 Fax +32.16.213.604 thermal.info@nvent.com

Asia Pacific

Tel +86.21.2412.1688 Fax +86.21.5426.3167 cn.thermal.info@nvent.com

Latin America

Tel +1.713.868.4800 Fax +1.713.868.2333 thermal.info@nvent.com



nVent.com

©2019 nVent. All nVent marks and logos are owned or licensed by nVent Services GmbH or its affiliates. All other trademarks are the property of their respective owner nVent reserves the right to change specifications without notice. RAYCHEMTraceTek-IM-H58519-TTFFSextremecover-EN-1908______